

MANAPPURAM FINANCE LIMITED

Investor Presentation | Q4 - FY2024









Table Of Contents



Vision and strategy



Financial snapshot



Segmental performance



Creating a difference

SAFE HARBOUR STATEMENT





This presentation may include statements, which may constitute forward-looking statements. All statements that address expectations or projections about the future, including, but not limited to, statements about the strategy for growth, business development, market position, expenditures, and financial results, are forward looking statements. Forward-looking statements are based on certain assumptions and expectations of future events. The company cannot guarantee that these assumptions and expectations are accurate or will be realized. The actual results, performance or achievements, could thus differ materially from those projected in any such forward-looking statements.



The company assumes no responsibility to publicly amend, modify or revise any forward-looking statements, on the basis of any subsequent developments, information or events, or otherwise. While every effort is made to ensure that this presentation conforms with all applicable legal requirements, the company does not warrant that it is complete, comprehensive or accurate, or commit to its being updated. No part of the information provided herein is to be construed as a solicitation to make any financial investment and is provided for information only.



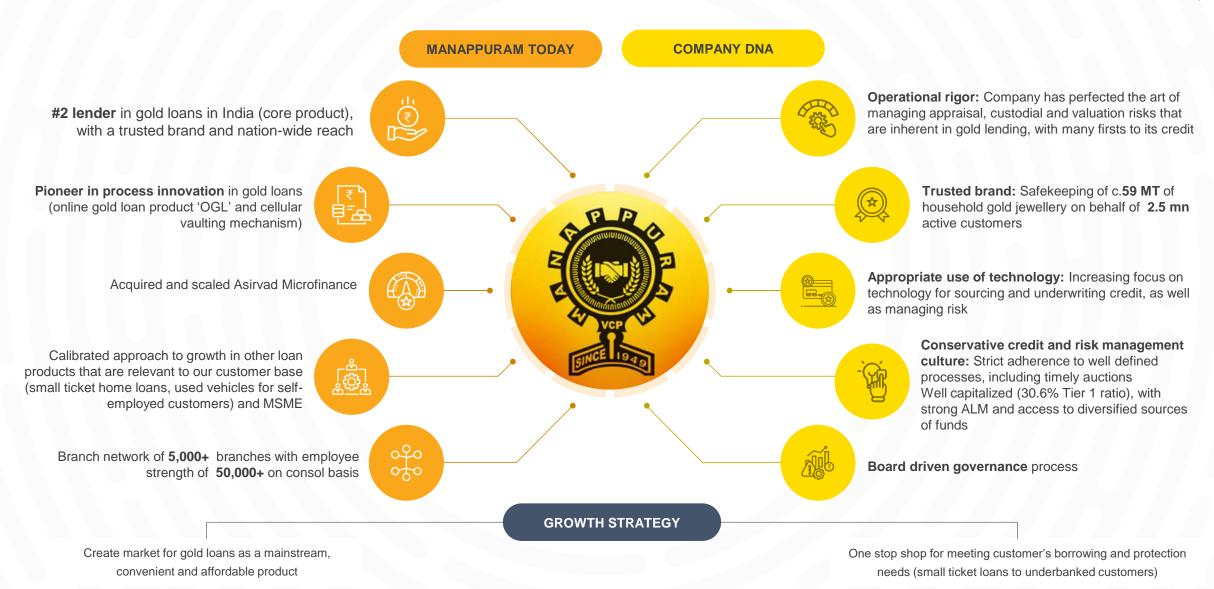
Any person/ party intending to provide finance / invest in the shares/businesses of the Company shall do so after seeking their own professional advice and after carrying out their own due diligence procedure to ensure that they are making an informed decision. In no event shall the company be liable for any damages whatsoever, whether direct, incidental, indirect, consequential or special damages of any kind or including, without limitation, those resulting from loss of profit, loss of contracts, goodwill, data, information, income, expected savings or business relationships arising out of or in connection with the use of this presentation.



Actual results could differ materially from those expressed or implied. Important factors that could make a difference to the company's operations include global and Indian demand supply conditions, finished goods prices, feed stock availability and prices, cyclical demand and pricing in the company's principal markets, changes in Government regulations, tax regimes, economic developments within India and the countries within which the company conducts business and other factors such as litigation and labour negotiations.

VISION: TO BECOME FINANCIAL PARTNER OF CHOICE FOR UNDERBANKED CUSTOMERS ACROSS THEIR LIFECYCLE







KEY PERFORMANCE HIGHLIGHTS FOR Q4 FY2024



Consolidated
Business
Performance:
FY24 46.5% YoY
Increase In PAT, 19%
YoY growth in AUM
and RoE of 20.7%



- Consolidated AUM for QE Mar 24 was INR 421 bn representing a 4.2% growth sequentially and 18.7% YoY growth
- Consolidated PAT for Q4 FY24 was INR 5,635 mn slightly declined QoQ but could achieve a YoY growth of 35.7%
- Consolidated PAT for FY24 was INR 21,975 mn and grew by 46.5% YoY





- Gold Loan AUM was grown by 3.6% sequentially in Q4 FY24 and grown by 8.9% YoY.
- Net yields on Gold Loans stable at 22.5%.
- Gold Loan LTV is at 58% as on 31st Mar 2024 (vs. 61% in QE Dec'23)





- Vehicle Finance AUM growth for QE Mar 24 was 14.3% sequentially and 69.1% YoY while maintaining good credit discipline
- MSME and Allied business AUM growth for QE Mar 24 was 1.7% sequentially and 49.2% YoY
- RoA for VEF was 3% in Q4 FY24 whereas MSME and Others at 1.8% in Q4 FY24
- RoA for Housing Finance improved to 2% in Q4 FY24 vs. 1.5% in Q3 FY24

Well Positioned On Liquidity



- Consolidated cost of borrowing has gone up by 17 bps in Q4 FY24 sequential basis. Strong ALM position maintained; proportion of CPs (standalone basis) is 4% of total liabilities
- Cash & Cash Equivalents on consolidated basis at the end of QE Mar'24 stood at Rs 31,812 mn
- CRAR for Manappuram Finance stands at 30.58%.
- The company has again increased the quarterly dividend payout from 90 paisa to ₹ 1/- per share after consistent earnings growth

Note: Due to restrictions on DRHP submissions, certain slides regarding Asirvad Microfinance Ltd. are not included.

CONSOLIDATED FINANCIAL OVERVIEW – Q4 & FY2024



Particulars (Rs. Mn)	Q4 FY24	Q3 FY24	Q-o-Q	Q4 FY23	Y-o-Y	FY24	FY23	Y-o-Y
Consolidated AUM (Rs. Bn)	421	404	4.2%	354	18.7%	421	354	18.7%
Net Interest Income	15,806	15,604	1.3%	11,865	33.2%	59,823	45,095	32.7%
OPEX	6,497	6,419	1.2%	5,955	9.1%	25,165	22,140	13.7%
PPOP#	9,333	9,361	-0.3%	6,139	52.0%	35,378	23,482	50.7%
PAT (Rs. Mn) **	5,635	5,753	-2.1%	4,153	35.7%	21,975	15,002	46.5%
EPS *	26.6	27.2	-2.1%	19.6	35.7%	26.0	17.7	46.5%
ROA %	4.9	5.2	-4.6%	4.3	14.8%	5.1	4.1	24.4%
ROE %	19.9	21.2	-6.2%	17.5	13.7%	20.7	16.6	24.4%
BVPS (In Rs.)	136.4	130.7	4.4%	114.0	19.7%	136.4	114.0	19.7%
Networth (Rs. Mn)	1,15,481	1,10,629	4.4%	96,449	19.7%	1,15,481	96,449	19.7%
Cost Of Funds %	9.3	9.1	1.9%	8.2	12.8%	9.0	8.1	11.8%

AUM: Assets Under Management | ** Net Profit: PAT (Before OCI and MI) | # PPOP : (PBT+Provision) | *Annualised EPS

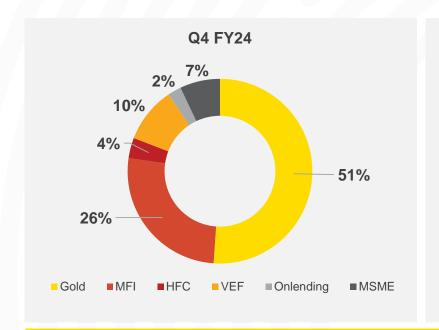
CONSOLIDATED OPERATIONAL OVERVIEW – Q4 & FY2024

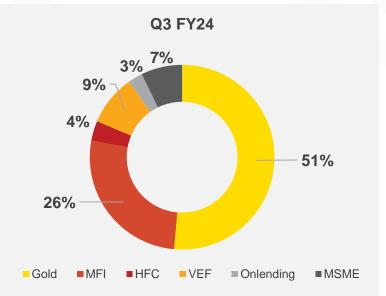


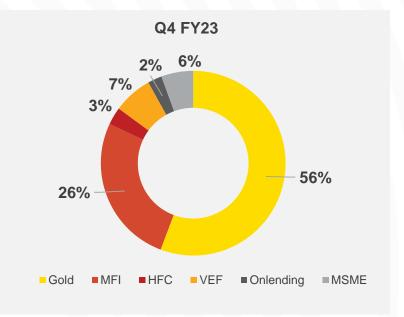
Particulars (Rs. Mn)	Q4 FY24	Q3 FY24	Q-o-Q	Q4 FY23	Y-o-Y
Gold AUM (Rs. Bn)	216	208	3.9%	197	9.2%
Gold Tonnage	59	58	1.1%	60	-2.2%
Gold Branches (Nos)	4,044	4,044	0.0%	3,985	1.5%
Gold Customers (In Mn)	2.5	2.5	1.7%	2.4	3.9%
Non-Gold AUM (Rs. Bn)	206	196	4.8%	157	31.2%
Non-Gold Branches (Nos)	1,242	1,242	0.0%	1,247	-0.4%
MFI Customers (In Mn)	3.9	3.8	4.3%	3.2	21.5%
VEF/SME Customers (In Mn)	0.4	0.3	11.8%	0.3	14.8%

AUM MIX FOR Q4 FY2024









Particulars (Rs. Mn)	Q4 FY24	Q3 FY24	Q-o-Q	Q4 FY23	Y-o-Y
Gold	2,14,995	2,07,579	3.6%	1,97,462	8.9%
MFI	1,10,028	1,06,850	3.0%	92,972	18.3%
HFC	15,097	14,153	6.7%	10,958	37.8%
VEF	41,109	35,974	14.3%	24,308	69.1%
On-lending	9,886	10,222	-3.3%	8,748	13.0%
MSME and Allied	29,581	29,073	1.7%	19,831	49.2%
Total	4,20,696	4,03,852	4.2%	3,54,279	18.7%

CONSOLIDATED PROFIT & LOSS STATEMENT FOR Q4 & FY2024



Q4 FY24	Q3 FY24	Q-o-Q	Q4 FY23	Y-o-Y	FY24	FY23	Y-o-Y
421	404	4.2%	354	18.7%	421	354	18.7%
23,597	23,091	2.2%	17,756	32.9%	88,480	66,973	32.1%
7,792	7,487	4.1%	5,891	32.3%	28,657	21,878	31.0%
15,806	15,604	1.3%	11,865	33.2%	59,823	45,095	32.7%
4,159	4,129	0.7%	4,058	2.5%	15,973	14,695	8.7%
2,338	2,290	2.1%	1,897	23.3%	9,192	7,445	23.5%
9,309	9,185	1.4%	5,909	57.5%	34,658	22,956	51.0%
1,878	1,496	25.5%	474	296.4%	5,783	3,071	88.3%
24	176	-86.1%	230	-89.4%	721	526	37.0%
7,455	7,864	-5.2%	5,666	31.6%	29,595	20,410	45.0%
1,820	2,111	-13.8%	1,513	20.3%	7,620	5,409	40.9%
5,635	5,753	-2.1%	4,153	35.7%	21,975	15,002	46.5%
	421 23,597 7,792 15,806 4,159 2,338 9,309 1,878 24 7,455 1,820	421 404 23,597 23,091 7,792 7,487 15,806 15,604 4,159 4,129 2,338 2,290 9,309 9,185 1,878 1,496 24 176 7,455 7,864 1,820 2,111	421 404 4.2% 23,597 23,091 2.2% 7,792 7,487 4.1% 15,806 15,604 1.3% 4,159 4,129 0.7% 2,338 2,290 2.1% 9,309 9,185 1.4% 1,878 1,496 25.5% 24 176 -86.1% 7,455 7,864 -5.2% 1,820 2,111 -13.8%	421 404 4.2% 354 23,597 23,091 2.2% 17,756 7,792 7,487 4.1% 5,891 15,806 15,604 1.3% 11,865 4,159 4,129 0.7% 4,058 2,338 2,290 2.1% 1,897 9,309 9,185 1.4% 5,909 1,878 1,496 25.5% 474 24 176 -86.1% 230 7,455 7,864 -5.2% 5,666 1,820 2,111 -13.8% 1,513	421 404 4.2% 354 18.7% 23,597 23,091 2.2% 17,756 32.9% 7,792 7,487 4.1% 5,891 32.3% 15,806 15,604 1.3% 11,865 33.2% 4,159 4,129 0.7% 4,058 2.5% 2,338 2,290 2.1% 1,897 23.3% 9,309 9,185 1.4% 5,909 57.5% 1,878 1,496 25.5% 474 296.4% 24 176 -86.1% 230 -89.4% 7,455 7,864 -5.2% 5,666 31.6% 1,820 2,111 -13.8% 1,513 20.3%	421 404 4.2% 354 18.7% 421 23,597 23,091 2.2% 17,756 32.9% 88,480 7,792 7,487 4.1% 5,891 32.3% 28,657 15,806 15,604 1.3% 11,865 33.2% 59,823 4,159 4,129 0.7% 4,058 2.5% 15,973 2,338 2,290 2.1% 1,897 23.3% 9,192 9,309 9,185 1.4% 5,909 57.5% 34,658 1,878 1,496 25.5% 474 296.4% 5,783 24 176 -86.1% 230 -89.4% 721 7,455 7,864 -5.2% 5,666 31.6% 29,595 1,820 2,111 -13.8% 1,513 20.3% 7,620	421 404 4.2% 354 18.7% 421 354 23,597 23,091 2.2% 17,756 32.9% 88,480 66,973 7,792 7,487 4.1% 5,891 32.3% 28,657 21,878 15,806 15,604 1.3% 11,865 33.2% 59,823 45,095 4,159 4,129 0.7% 4,058 2.5% 15,973 14,695 2,338 2,290 2.1% 1,897 23.3% 9,192 7,445 9,309 9,185 1.4% 5,909 57.5% 34,658 22,956 1,878 1,496 25.5% 474 296.4% 5,783 3,071 24 176 -86.1% 230 -89.4% 721 526 7,455 7,864 -5.2% 5,666 31.6% 29,595 20,410 1,820 2,111 -13.8% 1,513 20.3% 7,620 5,409

CONSOLIDATED BALANCE SHEET FOR Q4 FY2024

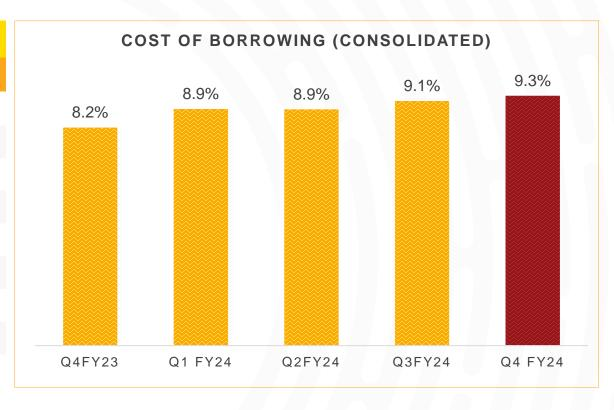


Particulars (Rs. Mn)	Mar-24	Dec-23	Q-o-Q	Mar-23	Y-o-Y
Cash & Bank Balances	31,812	30,767	3.4%	30,351	4.8%
Investments	7,263	7,219	0.6%	5,340	36.0%
Loans & Advances	4,09,476	3,88,552	5.4%	3,41,945	19.7%
Fixed Assets	4,737	4,700	0.8%	4,479	5.8%
Other Assets	14,191	14,227	-0.3%	12,926	9.8%
Total Assets	4,67,479	4,45,464	4.9%	3,95,041	18.3%
Share Capital	1,693	1,693	0.0%	1,693	0.0%
Reserves & Surplus	1,13,788	1,08,936	4.5%	94,756	20.1%
Borrowings	3,36,535	3,19,266	5.4%	2,84,829	18.2%
Other Liabilities & Provisions	15,174	15,299	-0.8%	13,560	11.9%
Minority Interest	289	270	7.0%	203	42.0%
Total Liabilities	4,67,479	4,45,464	4.9%	3,95,041	18.3%

WELL CAPITALIZED, PRUDENT LIABILITIES STRATEGY WITH REDUCING COF



Access to diversified sources of Funding (Consolidated Rs. Mn)							
Borrowing Mix	Q4 F	Q4 FY24		Y24	Q4 F	Y23	
Particulars	Amount	%	Amount	%	Amount	%	
WCDL/CC	76,390	23%	81,903	26%	65,215	23%	
Term Loan	1,90,094	56%	1,68,897	53%	1,49,777	53%	
NCD & Bond	48,308	14%	58,933	18%	66,582	23%	
ECB	9,303	3%	5,186	2%	3,254	1%	
Securitization	4,083	1%	4,100	1%	0	0%	
Commercial Paper	8,357	2%	247	0%	0	0%	
Others	1	0%	1	0%	1	0%	
Total	3.36.535	100%	3.19.266	100%	2.84.829	100%	



Received rating upgrade from S&P to BB- from B+ in Oct 2021

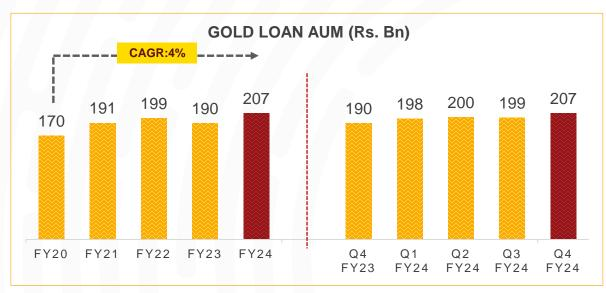
Received rating upgrade from CRISIL to AA in Sep 2019 Raised \$100 mn Debt from IFC in July, 2022

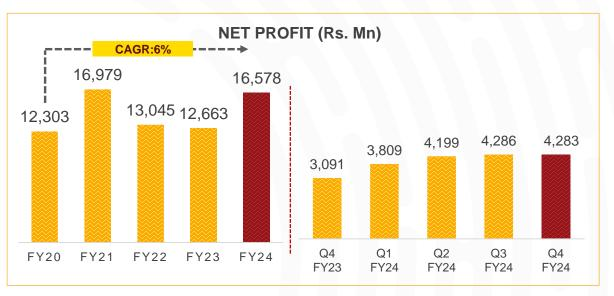
Raised \$300 mn Debt under Reg S in May,24 Rated BB- by S&P and Fitch

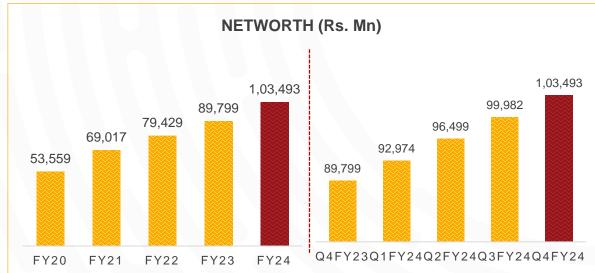
Subsidiary credit rating of CRISIL AA- for Asirvad and HFC

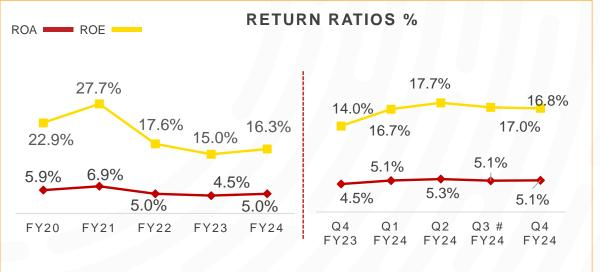
STANDALONE RESULT ANALYSIS Q4 & FY2024







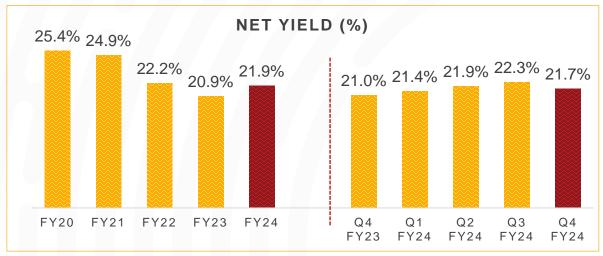


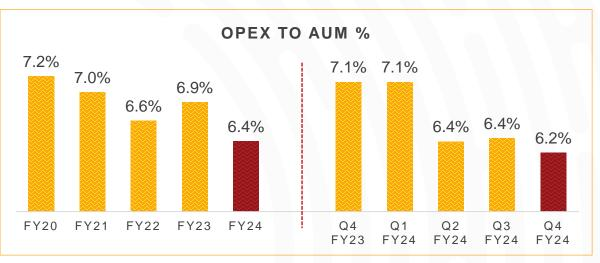


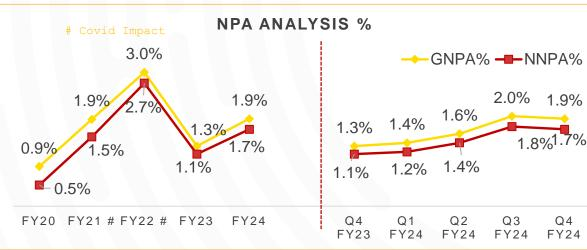
After adjusting Dividend income received from our Subsidiary amounting to Rs 150 mn

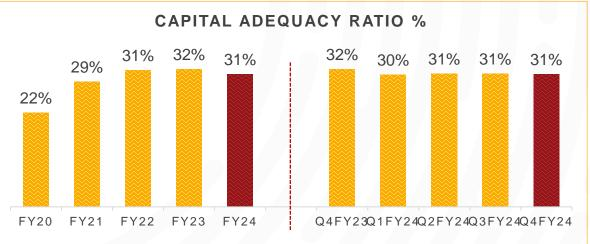
STANDALONE RESULT ANALYSIS Q4 & FY2024











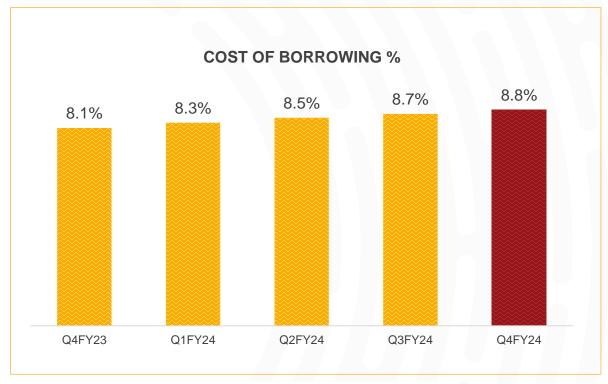
Note - GNPA as per RBI Circular dated Nov 12,2021 on IRACP norms

STANDALONE BORROWING PROFILE FOR Q4 FY2024

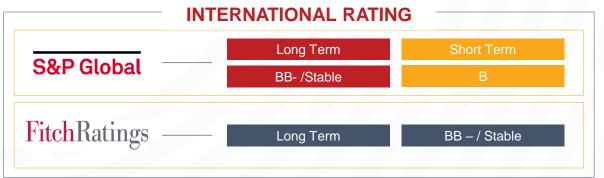


Access	to	diversified	sources	of	Funding	(Rs.	Mn)	

7.00000 to divordined obtained of 1 diffalling (red min)						
Borrowing Mix	Q4 FY2	24	Q3 FY	24	Q4 F)	/23
Particulars	Amount	%	Amount	%	Amount	%
WCDL/CC	76,218	34%	81,663	38%	64,994	34%
Term Loan	95,328	42%	85,505	40%	77,691	40%
NCD & Bonds	36,446	16%	45,091	21%	49,608	26%
ECB	8,320	4%	4,146	2%	0	0%
Commercial Paper	8,357	4%	0	0%	0	0%
Others	0	0%	0	0%	0	0%
Total	2,24,668	100%	2,16,405	100%	1,92,293	100%



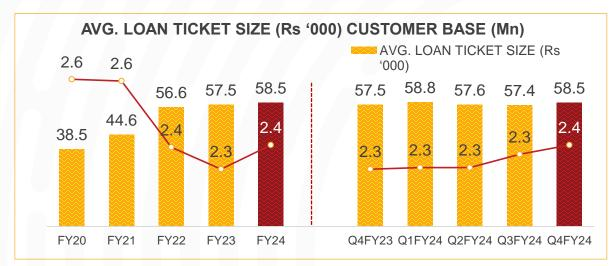
DOMESTIC RATING Long Term Commercial Paper AA (Stable) A1+ Long Term Commercial Paper AA (Stable) AA (Stable) AA (Stable)

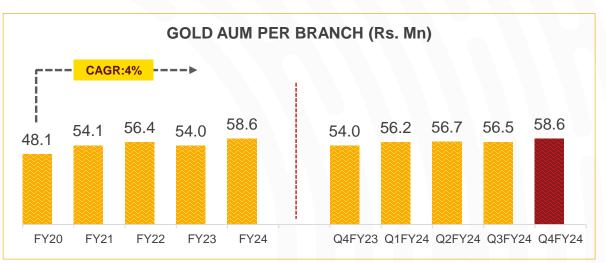


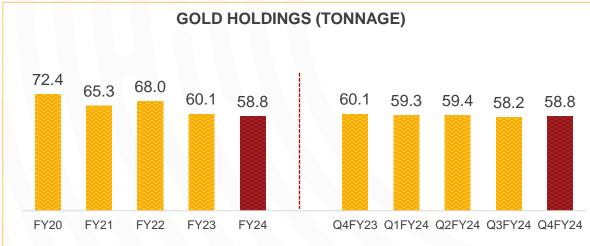


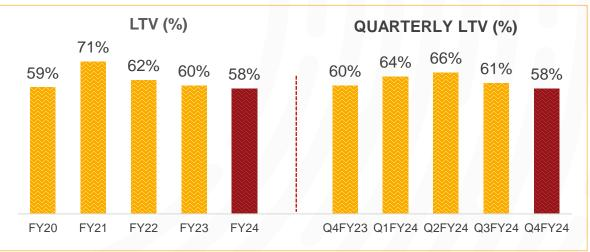
GOLD AUM UPDATE FOR Q4 & FY2024











Note - AUM per branch, including non-gold loans, is Rs 81 million in Q4 FY24.

GOLD LOAN GROWTH LEVERS





Online Gold Loan



Digital Marketing



Levers

Local Marketing Activities



Celebrity Endorsement



Business Associates / DSA Channel Business



Doorstep Gold Loan



Relocation & Revitalization of Non-performing branches



Low interest rate sensitivity given small ticket size, short tenor and convenience of product



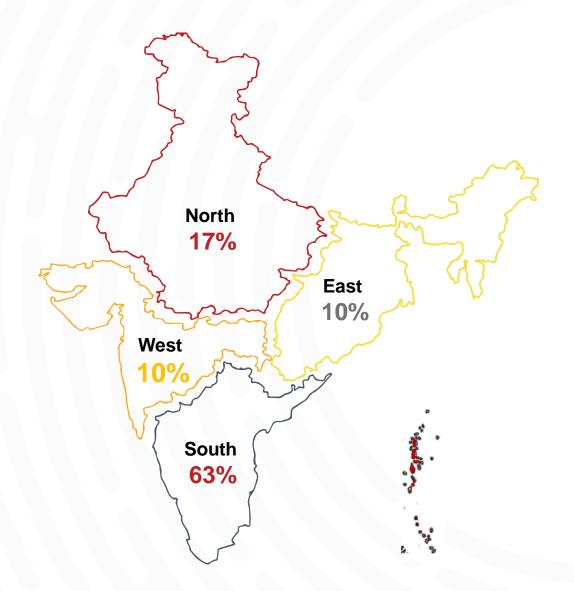
Manappuram has undertaken various cost rationalization initiatives



Significant operating expense leverage as new branches mature

GOLD LOAN PAN INDIA PRESENCE Q4 & FY2024





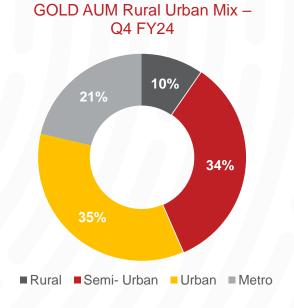
North 17%	
State	Branch
Jammu & Kashmir	10
Himachal Pradesh	13
Chandigarh	4
Delhi	59
Punjab	75
Uttarakhand	8
Haryana	64
Uttar Pradesh	140
Rajasthan	96
Madhya Pradesh**	121
Total	590

South 63%					
State	Branch				
Karnataka	570				
Kerala	480				
Telangana	253				
Andhra Pradesh	333				
Tamil Nadu	578				
Total	2,214				

East 10%	
State	Branch
Assam	18
Bihar	24
Tripura	2
Jharkhand	12
West Bengal	105
Chhattisgarh	51
Odisha	150
Total	362

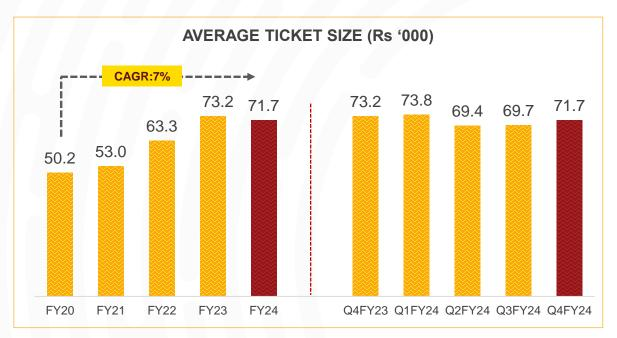
West 10%						
State	Branch					
Maharashtra	210					
Goa	8					
Gujarat	123					
Total	341					

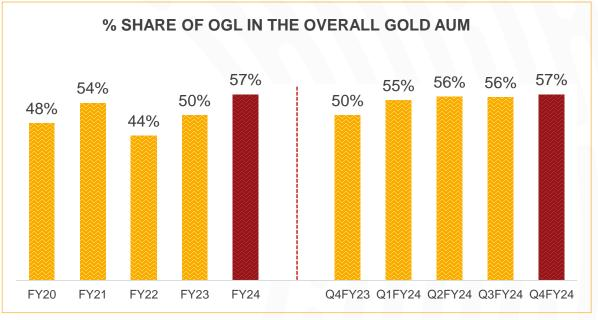
Union Territories							
State	Branch						
Daman Diu	3						
Andaman & Nicobar	5						
Puducherry	9						
Total	17						



ONLINE GOLD LOAN BUSINESS







1

First NBFC to launch Online Gold Loan (OGL) in September 2015 2

Facility enables customers to avail a gold loan anytime, from anywhere in the world against gold stored in Manappuram branch

3

Instant fund transfer upto pre-approved limits



Online APP is available in different regional languages for ease of customers

6

Hassle-free, paper-less transactions online

Easy documentation, instant approval, convenient 24x7 online repayment

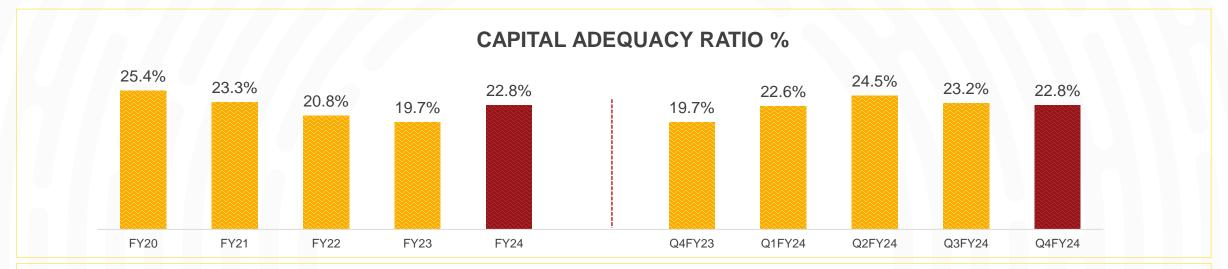
ASIRVAD MICROFINANCE RESULTS FOR Q4 & FY2024

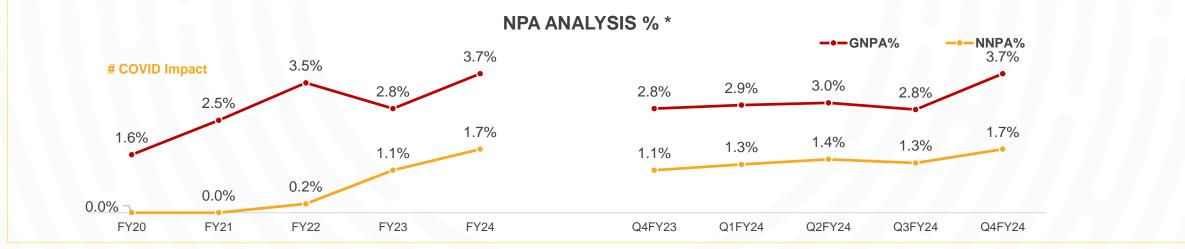


Particulars (Rs. Mn)	Q4 FY24	Q3 FY24	Q-o-Q	Q4 FY23	Y-o-Y	FY24	FY23	Y-o-Y
Total Revenue from Operations	7,257	6,942	4.5%	5,183	40.0%	26,813	17,152	56.3%
Finance Cost	2,599	2,430	6.9%	1,899	36.9%	9,474	6,298	50.4%
Net Interest income	4,658	4,512	3.2%	3,284	41.9%	17,339	10,853	59.8%
Employee Benefit expenses	1,324	1,239	6.8%	1,086	22.0%	4,884	3,966	23.1%
Depreciation and amortisation expense	153	122	25.8%	105	46.7%	508	340	49.4%
Other expenses	317	408	-22.4%	229	38.2%	1,600	1,142	40.1%
Pre provision profit	2,864	2,743	4.4%	1,864	53.6%	10,347	5,405	91.4%
Impairment of financial instruments	1,583	1,176	34.6%	596	165.7%	4,637	2,737	69.4%
Other Income	98	137	-28.7%	176	-44.2%	506	441	14.9%
Profit before Tax	1,379	1,705	-19.1%	1,444	-4.5%	6,216	3,109	99.9%
Tax	361	434	-16.9%	438	-17.7%	1,633	875	86.7%
PAT before OCI	1,018	1,270	-19.8%	1,006	1.2%	4,583	2,234	105.1%

ASIRVAD MICROFINANCE RESULTS FOR Q4 FY2024

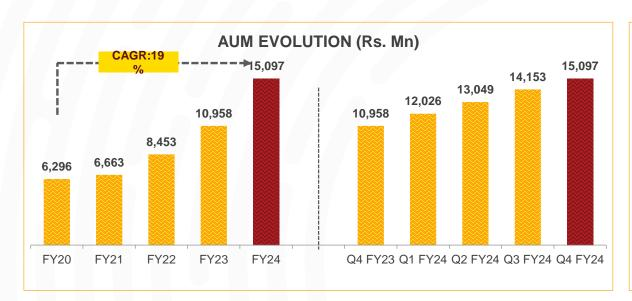


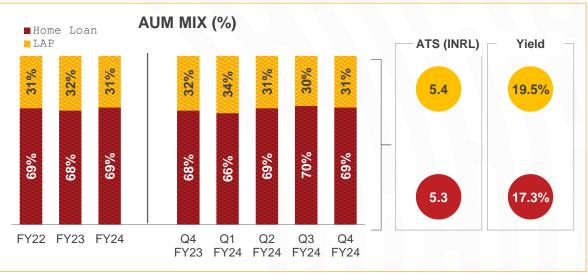


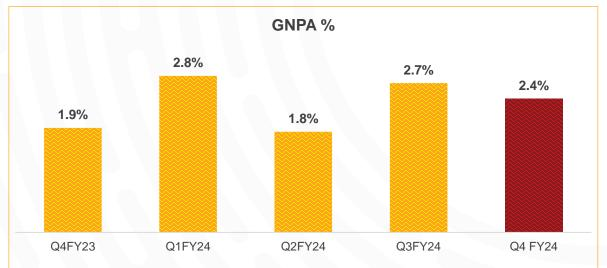


HOUSING FINANCE BUSINESS UPDATE FOR Q4 & FY2024









OPERATING OVERVIEW

- Started commercial operations in January 2015
- Focus on Affordable Housing for Mid to Low-income self-employed customers (93% self-employed)
- · Focus on South and West India, 65 branches
- Rated AA /Stable (Long Term) & A1+ (Short Term) by CRISIL
- Rated AA /(Stable) (Long Term) by CARE

HOUSING FINANCE BUSINESS STRATEGY



Growth drivers for future expansion

- Riding on the parent's brand equity and pan India presence for scaling up the business
- Low-cost operation model based on co-location with parent branches
- Investment in training and development of human resource through online mode

Customer Servicing and Collection Management

- · A Strong Customer Relationship Management Team
- Adopting digital payment platforms for managing EMI collections efficiently
- A dedicated in-house local collection team



Underwriting

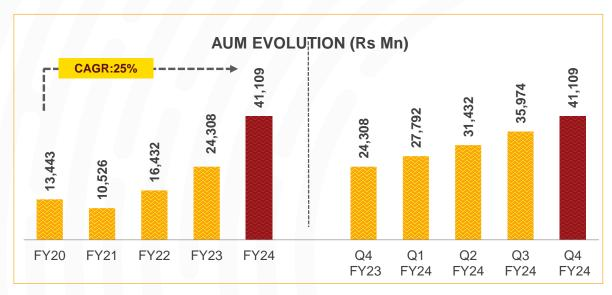
- Decentralized underwriting and disbursement for lower ticket size loans
- Compliance with policy parameters via ground-level Credit Audit and Centralized credit monitoring
- · Focus on lower ticket size loans across all products

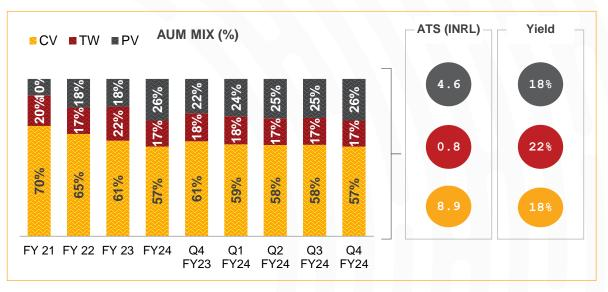
Origination and Sourcing

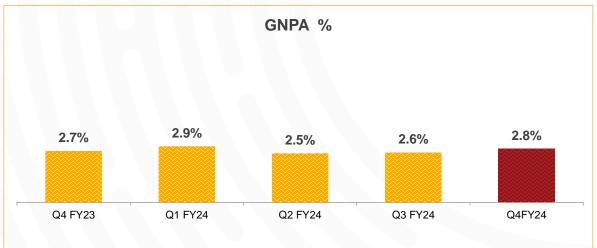
- Better penetration in 3-tier and 4-tier towns
- Increased emphasis on direct sourcing through ground-level marketing
- Prioritizing the marketing of PMAY scheme (Government Subsidy Scheme)
- Diverse product portfolio Express loan and Mahila loan with significant benefits

VEHICLE AND EQUIPMENT FINANCE BUSINESS UPDATE FOR Q4 & FY2024







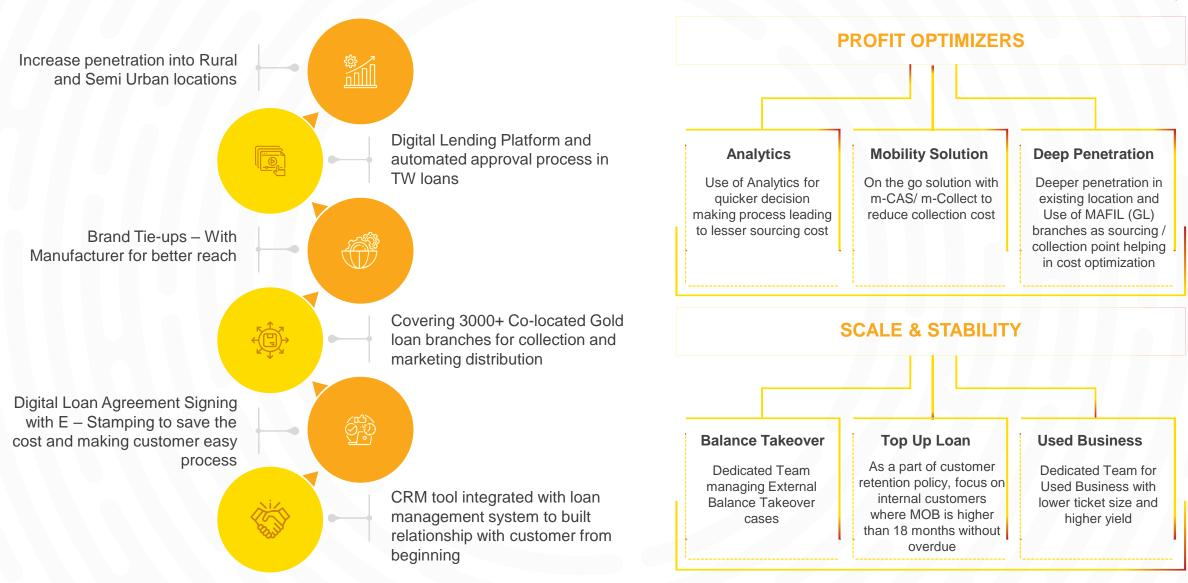


OPERATING OVERVIEW

- Started commercial operations in January 2015.
- The operations are a part of Manappuram Finance Ltd and are carried out from existing gold loan branches (283 branches)
- Focus on used commercial vehicles in Semi urban and rural locations
- Moving customers into digital payment platforms for better operational efficiency

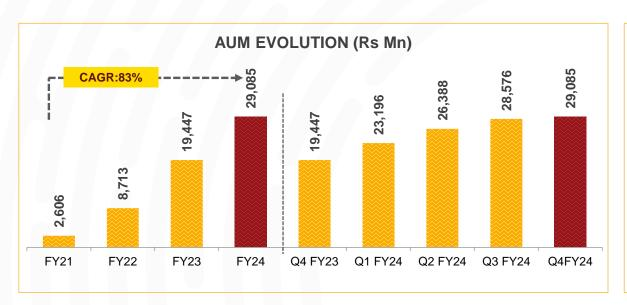
VEHICLE AND EQUIPMENT FINANCE BUSINESS STRATEGY

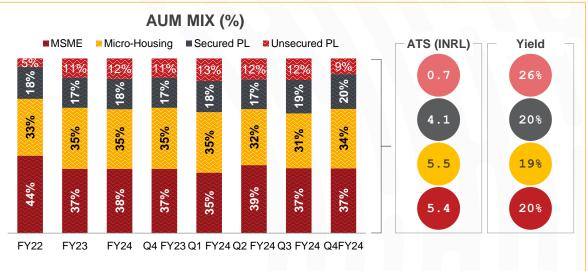


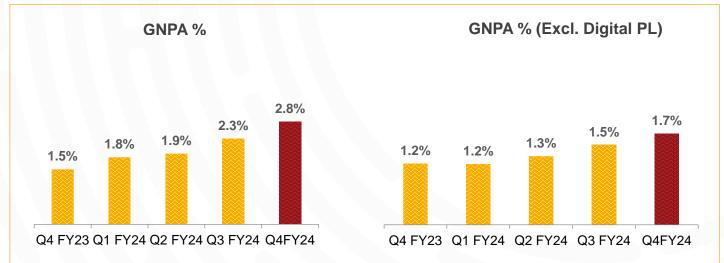


STANDALONE MSME AND PERSONAL LOANS BUSINESS UPDATE FOR Q4 & FY2024









OPERATING OVERVIEW

- Portfolio is an amalgamation of multiple products started over 2019-2020
- The operations are a part of Manappuram Finance Ltd and are carried out from existing gold loan branches (currently c.150+ branches for MSME, Micro-Housing Loans, Personal Loans; potential to scale further)
- · Growing portfolio with stable asset quality
- Unsecured loan book includes "Digital Personal Loans", disbursed through a mobile app, leveraging proprietary gold loan data & available customer info

MSME AND PERSONAL LOANS BUSINESS STRATEGY



Stronger in Rural and Semi Urban locations (tier-3 / 4); scope to increase penetration across additional branches



Different products are disbursed in 150+ branches across states at present; ramp-up across branches underway

Predominantly digital collections (80% overall) with 78% and 82% for secured and unsecured PL



Diverse product portfolio covering secured & unsecured loans for both salaried and self-employed customers (c.66% self-employed)

Huge cross-sell potential with existing gold loan customers; proprietary gold loan data used as input for underwriting



CRM tool integrated with loan management system to built relationship with customer from beginning



Origination and Sourcing

- Better penetration in 3-tier and 4-tier towns
- Direct sourcing through field-level marketing, digital marketing and cross selling (gold loan customers)



Underwriting

- Decentralized underwriting and disbursement for lower ticket size loans in branch level
- Compliance with policy parameters via ground -level Credit Audit & Centralized credit monitoring.



Customer Servicing, Collections

- Strong Customer Relationship Management Team
- Digital payment platforms for managing EMI collections efficiently
- · A dedicated in -house local collection team



Growth drivers for future expansion

- Geo expansion to existing gold loan branches pan-India, along with introduction of new schemes
- Low-cost operation model based on co-location with parent branches
- Investment in training and development of human resource through online mode

CREATING A DIFFERENCE





- Donated Rs 10,00,000/- to 100 children who lost one or both parents due to covid-19 as part of Thrissur District Collector's 'Together For Thrissur' program.
- 100 children who lost their one or both parents due to covid-19 are benefited.



- Financial assistance to BPL/economically backward patients,
 37 cheques through Manappuram Chikitsa Sahaya Padhathi
- 37 BPL / economically backward patients benefited



- 50% reimbursement to BPL category (last 3 months):192 BPL patients benefited
- Total accident cases attended free of cost (last 3 months):2



- Manappuram Foundation extended its support to Adapt Society, Thrissur which works for differently abled people by providing them vocational training.
- 58 Differently abled students of this institution are benefited.



- Manappuram Foundation organized a mega quiz event in at St Thomas Autonomous College.
- About 500 students from various parts of Kerala attended the quiz program.



- Manappuram Foundation extended its support to APJ Abdul International Residential Tribal School, Attapady managed by Santhi Medical Information Centre.
- 151 students studying in this school benefited.

DEEP MANAGEMENT BENCH



SENIOR MANAGEMENT TEAM



Mr. V. P. Nandakumar Managing Director and CEO

- · Postgraduate in Science
- Managing committee member of ASSOCHAM and FICCI



Dr. Sumitha Nandan Executive Director

- MBBS from Rajiv Gandhi University of Science
- MS from Sri Ramachandra University and a fellowship in Cosmetic Gynecology



Mr. B.N. Raveendra Babu MD – Asirvad Micro Finance Ltd

- · Masters degree in commerce
- Director since July 1992



Mrs. Bindu A L

- Fellow member of the Institute of Chartered Accountants of India
- 25 years+ of work experience in various capacities
- Completed Senior Executive Leadership Programme from Harvard Business School and member of HBS Alumni



Mr. Raju Narayanan Group Business Head

- Fellow member of the Institute of Chartered Accountants of India
- 18 years+ of work experience in various capacities
- Completed Executive Programme in Strategic Finance for Emerging CFOs and FNPA leaders from IIM - Lucknow

SENIOR MANAGEMENT TEAM



KEY BUSINESS HEADS



Mr. Kamal Parmar
Head – Vehicle and Equipment
Finance

Over 28 years experience with organizations such as Citicorp Finance, Indiabulls, Fulletron, Timex etc.



Mr. Vijayakumar KB Business Head - MSME

- 20 years+ experience and worked in various departments such as Gold Loan Operations, Marketing, Forex & Money Transfer, Finance & Accounts, Taxation etc.
- He holds bachelor degree in Arts and certifications from IIM in Management Development Programmes



Mr. Ratheesh PM
Business Head- Micro Home Finance

- 16 years+ experience and worked in various functions like Sales, Operation, Audit, Training etc.
- He holds Master's degree in Investment Management and certifications from IIM in Management Development Programmes



Mr. Vipin TS

Business Head - Secured Personal
Loan

- 13 years+ experience and worked in various functions like Operations, Sales, Money Transfer etc
- He holds Master's Degree in Financial Management and certifications from IIM in Management Development Programmes



Mr. Chinta Prasad CEO – Asirvad Micro Finance

- · He holds a bachelor's degree in commerce
- His key functions and areas of experience in the Company include achievement of asset under management growth, budget management and operations and control



Mr. Suveen P.S CEO - Housing Finance

- B. Tech Graduate in Applied Electronics & Instrumentation engineering and Masters in Embedded System
- 6 years+ of experience in the field of operations

INDEPENDENT BOARD BENCH



BOARD OF DIRECTORS



Dr. Shailesh J Mehta
Independent & Non-Executive Director

- B-tech in ME from IIT- B, MSc in Operations, PhD degree in Operation Research
- Over 38 years of experience, was President of Granite Hill Capital Ventures



Mr. Harshan Kollara
Independent & Non-Executive Director

- He holds a Masters in Economics from Bombay University.
- Board member-Fast Encash Money Transfer (UK), Abans Global Ltd (UK)



Mr. Abhijit Sen
Independent & Non-Executive Director

- B-Tech (Hons) from Indian Institute of Technology, Kharagpur, Post Graduate Diploma in Management from Indian Institute of Management, Kolkata
- Senior Advisor to E&Y
- Previously CFO Citibank, Indian subcontinent



Mr T C Susheel Kumar Independent & Non-Executive Director

- · Retired as the MD of LIC
- He has held positions on the Boards of several valuable companies including LIC, Axis Bank, LIC Lanka Limited, National Mutual Fund Mauritius etc



Dr. Sankaran Nair Rajagopal Independent & Non-Executive Director

- A seasoned banking professional with over three decades of experience in Reserve Bank of India and three years with leading commercial banks.
- He also served as a Nominee Director on the Board of the Bank of Maharashtra and also as nominee Director of RBI in Global Trust bank

INDEPENDENT BOARD BENCH



BOARD OF DIRECTORS



Mrs. Pratima Ram
Independent & Non-Executive Director

- MA from University of Virginia, USA
- She was Country Head and CGM of the United States Operations of State Bank of India
- She is having wide experience in Corporate, International, Investment and Retail Banking



Mr V. R. Ramchandran
Independent & Non-Executive Director

- B. Sc.: Calicut University , B.A. LLB : Kerala University
- 36 years of work experience, civil lawyer enrolled with the Thrissur Bar Association



Mr. P. Manomohanan
Independent & Non-Executive Director

- B.Com Kerala University, Diploma in Industrial finance, Certified Associate of the Indian Institute of Bankers
- Over 42 years work ex in RBI, NBFCs regulations



Mr. Edodiyil Kunhiraman Bharat Bhushan Independent & Non-Executive Director

- He played an important role in turning around of Kerala Minerals and Metals, the largest PSU in the state of Kerala from a BIFR company to a profit earning one
- He has had thirty-six years of experience as an officer of Indian Administrative Service with impactful roles.

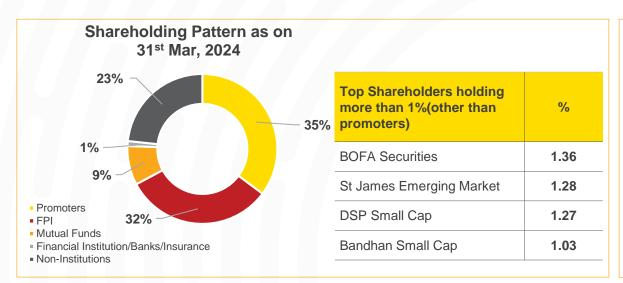


Adv. Veliath Pappu
Seemanthini Independent & NonExecutive Director

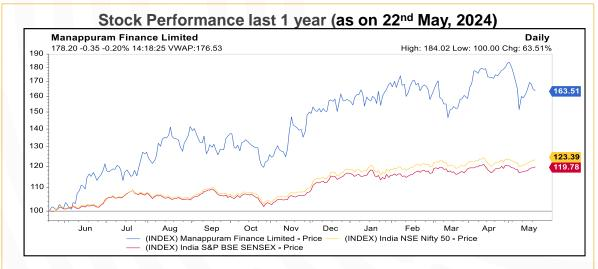
- A law graduate and a Senior Advocate designated by High Court of Kerala
- She is also a Standing Counsel for various Central and State Government Inst. like High Court of Kerala, FCI etc

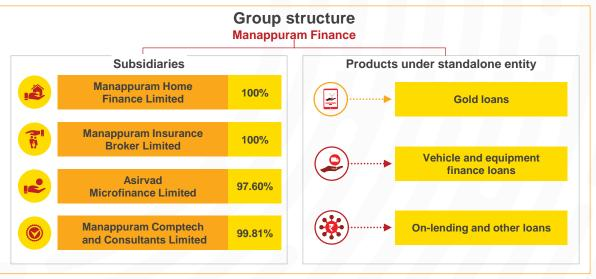
SHAREHOLDING AND STOCK PERFORMANCE













Thank

Manappuram Finance Limited,

IV / 470 (old) W638A (New), Manappuram House, Valapad, Thrissur Kerala, India, Pin code : 680567

Mrs. Bindu A.L.

Contact No: +914873050000 Email – bindhu@manappuram.com

Mr. Susil Kumar Mishra

Head – Investor Relations & Treasury
Contact No: +919967405163
Email – susilmishra@manappuram.com

Nikunj Seth

Het Choksey Advisors +91 9773397958 ir-advisors@hetchoksey.com

DISCLAIMER:

This presentation and the contents therein are for information purposes only and does not and should not construed to be any investment or legal advice. Any action taken or transaction pursued based on the basis of the information contained herein is at your sole risk and responsibility and Manappuram Finance or its employees or directors, associates will not be liable in any manner for the consequences of any such reliance placed on the contents of this presentation. We have exercised reasonable care in checking the correctness and authenticity of the information contained herein, but do not represent that it is true, accurate or complete. Manappuram Finance or associates or employees shall not be in anyway responsible for any loss or damage that may arise to any person from any inadvertent error or omission in the information contained in this presentation. The recipients of this presentation should make their own verifications and investigations to check the authenticity of the said information if they wish. Manappuram Finance and/or directors, employees or associates may be deemed to have interests, financial or otherwise in the equity shares of Manappuram Finance.